Selective Carbonylation of Propane in Superacid Media via Hydride Abstraction by the Chlorocarbocations: CCl₃⁺ and CHCl₂⁺

Jean-Christophe Culmann,^a Michel Simon,^b and Jean Sommer^a

a Laboratoire de Physico-Chimie des Hydrocarbures, URA au CNRS 469, Département de Chimie, Université Louis Pasteur, 1, rue Blaise Pascal, 67000 Strasbourg, France • NORSOLOR, Centre de Recherches Nord, BP 57, 62670 Mazingarbe, France

Carbonylation of propane in HF-SbF₅ (5:1 molar ratio) superacid in the presence of carbon tetrachloride (or chloroform) at -30 °C yields exclusively the isobutyryl ion (isopropyloxocarbenium ion), analysis of the gaseous fluorocarbons generated as side products showing both hydride abstraction by CCl₃+ (or CHCl₂+) and Cl/F exchange on the tri- and di-chloromethane formed; in the absence of CCl₄ (or CHCl₃) no reaction takes place under the same experimental conditions.

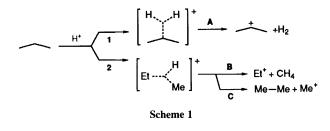
The selective activation and functionalization of saturated alkanes is a major goal in chemistry.¹ Since the pioneering work of Olah et al. in the late sixties,² developing the concept of σ -bond basicity in relation to the protolytic ionization of alkanes in superacid media, the reactivity of a large number of electrophiles towards C-H and C-C bonds has been tested.³

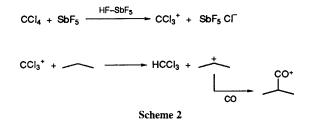
Reports of ionic chlorination of alkanes with methylene chloride in SbF5⁴ and the recent observation of the trihalocarbocations as long lived species in SbF5-SO2ClF solution⁵ prompt us to publish our results on the use of CCl₄ and CHCl₃ for the selective, low-temperature ionization of small alkanes, in the HF-SbF₅ superacid system.

Table 1. Conversion and selectivity of propane carbonylation in HF-SbF₅.

HF–SbF₅ /mol%	CO/C ₃ /molar ratio	Temperature /°C	CCl₄/SbF5 /molar ratio	Propane conversion ^a /mol%	Selectivity in IPOC/IPOC + ETOC /mol%
20	3	-10	no CCl4	4	41
20	3	-10	0.08	28	100
$\frac{1}{20}$	3	-30	no CCl ₄	1	40
20	3	-30	0.08	50	100

^a After 1 h on-stream.



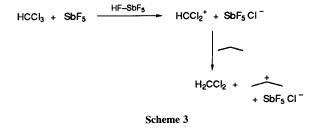


The carbonylation reaction of alkanes in superacid media has been known since the work of Paatz and Weisgerber⁶ in the late sixties. The usual side reactions such as isomerization and cracking of the intermediate carbocations have until recently hindered the development of this method.⁷

The protolytic ionization of propane in 4:1 HF–SbF₅ superacid occurs slowly at -10 °C *via* two competing pathways:⁸ cleavage of a secondary C–H bond or cleavage of a C–C bond (Scheme 1). We have shown recently⁹ that the trapping of the initial ions by excess carbon monoxide is an efficient method for verifying the bond breaking pattern, as the oxocarbenium ions which are formed can be observed as long lived species in superacid solution.

On the other hand carbonylation of propane provides an alternative route for the preparation of metacrylic esters.9c When a propane/carbon monoxide mixture (CO: C_3 molar ratio 3) is bubbled for 1 h at a rate of 220 ml h^{-1} through 1.5 ml of a HF-SbF₅ solution (4:1 molar ratio) in a Kel-F reactor at -10 °C, the 400 MHz ¹H NMR spectrum of the resulting solution shows only two ions: the isopropyloxocarbenium ion (IPOC) and the ethyloxocarbenium ion (ETOC) in a relative ratio 2:3 (calculated conversion of propane 4%). GC analysis of the gas phase shows the following product distribution $CH_4 >> C_2H_6 >> H_2$ in agreement with the cleavage pattern 2B being prefered over 1A. As no acetyl ion can be detected, pathway 2C can be neglected and the formation of ethane ascribed to selective hydride abstraction on propane by the ethyl cation.96 Under the same experimental conditions but at -30 °C negligible conversion of propane is observed.

However, when the reaction takes place in the presence of CCl_4 (CCl_4 : SbF₅, molar ratio 0.08) at -30 °C, a conversion of



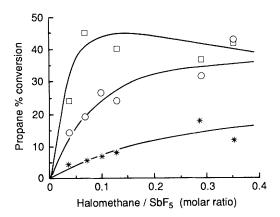


Figure 1. Propane conversion after 1 h reaction vs. halomethane/SbF₅ ratios. (\Box) CCl₄; (\bigcirc) HCCl₃; (*) H₂CCl₂.

up to 50% propane with 100% selectivity in the isopropyloxocarbenium ion is determined by both ¹H NMR spectroscopy of the resulting superacid solution in the presence of an internal standard and GC analysis of the esters obtained by quenching the ions in excess methanol. The absence of hydrogen, methane, and ethane in the gas phase indicates the absence of the expected protolytic ionisation steps as indicated in Scheme 1. No SbF₃ can be detected. This is in agreement with a clean hydride abstraction from the alkane by $+CCl_3$, which was recently observed⁵ as a long lived species in SbF₅/SO₂ClF solution (Scheme 2).

The hydride abstraction by the halomethyl cation is further confirmed by GC analysis of the Freons collected in the gas phase. The presence of trifluoromethane and difluoromethane (respectively 17 and 29 mol% based on converted propane) shows clearly that after the initial hydride abstraction the well known chlorine–fluorine exchange reactions¹⁰ occur under these conditions in competition with the generation of HCCl₂+, H₂CCl⁺, *etc.* (Scheme 3). The results showing the selectivity and activity of propane carbonylation in the presence of CCl₄ are collected in Table 1. Considering the steric requirements, the selective activation of the C–H bond by the halocations is not surprising. However, the increased reactivity in comparison to the protonic activation is unexpected. When CCl_4 is replaced at the start by chloroform or methylene chloride, the selective C-H bond activation is still observed but the time dependent conversion is lower, as shown in Figure 1. The reactivity seems to be in the decreasing order $CCl_3^+>HCCl_2^+>H_2CCl^+$. Whereas alkane oxidation in superacid media may occur directly *via* competitive action of the protons and SbF₅,¹¹ selective activation can also be performed by a large number of easily generated electrophiles in superacid media.

We thank Norsolor (subsidiary of Orkem) for financial support of this work.

Received, 9th April 1990; Com. 0/01589J

References

1 'Alkane, Activation and Functionalization,' 'Special Issue,' New J. Chem., 1989, 10.

- 2 G. A. Olah and K. H. Schlosberg, J. Am. Chem. Soc., 1968, 90, 2726; G. A. Olah, Angew. Chem., Int. Ed. Engl., 1973, 12, 173.
 - 3 G. A. Olah, S. K. Prakash, and J. Sommer, in 'Superacids,' Wiley, New York, 1985, p. 243.
 - 4 G. A. Olah, A. Wu, and O. Farooq, J. Org. Chem., 1989, 54, 1463.
 - 5 G. A. Olah, L. Heiliger, and G. K. S. Prakash, J. Am. Chem. Soc., 1989, 111, 8020.
 - 6 R. Paatz and G. Weisgerber, Chem. Ber., 1967, 100, 984.
 - 7 N. Yoneda, Y. Takahashi, T. Fukura, and A. Suzuki, *Bull. Chem. Soc. Jpn.*, 1986, **57**, 2819.
 - 8 G. A. Olah, Y. Halpern, J. Shen, and Y. K. Mo, J. Am. Chem. Soc., 1973, 95, 4960.
 - 9 (a) S. Delavarenne, M. Simon, M. Fauconet, and J. Sommer, J. Am. Chem. Soc., 1989, 111, 383; (b) J. Chem. Soc., Chem. Commun., 1989, 1049; (c) Eur. Pat. no. 270398, 22 October 1987; (d) Eur. Pat. no. 272945, 22 October 1987.
- 10 Kirk-Othmer, 'Encyclopedia of Technology,' 3rd edn., Interscience, New York, 1978, vol. 11, pp. 1-81.
- 11 J.-C. Culmann and J. Sommer, J. Am. Chem. Soc., 1990, 112, 4057.